SATs Survival Year 2 Parents'

Grammar, Punctuation and Vocabulary Practice and Revision Activity Booklet

Contents

1	Information and Guidance for Parents	page 3
2	Initial Assessment Quiz	pages 4-8
3	Initial Assessment Quiz Answers and Page References	pages 9-13
4	Conjunctions	page 14
5	Sentence Types	pages 15-18
6	Suffixes	page 19
7	Types of Words	pages 20-21
8	Capital Letters	page 22
9	Past and Present Tense	page 23
10	Using an Apostrophe	page 24
11	Commas in a List	page 25
12	Making Sentences	page 26
13	Contracted Forms of Words	pages 27-28
14	Answers	pages 29-39
15	Reward Ideas	page 40

This booklet is intended to help you to support your child as they learn, practice and consolidate the rules for grammar, punctuation and vocabulary that they have learnt so far. Grammar and punctuation is a relatively new area to be tested at the end of Key Stage 1. This booklet is based on the content domains tested in the 2016 KS1 SAT assessments for grammar, punctuation and vocabulary. It is not statutory for schools to test Year 2 pupils on their grammar, punctuation and spelling skills this year. However, many schools are still choosing to do so to help to inform their teacher assessment of writing.

How to Use This Booklet

It is entirely up to you how you use this booklet but we would not suggest that you sit down and work through it in its entirety in one sitting with your child. There will almost certainly be rules and patterns that your child already knows very well and others where they need a little more practice. You could ask your child's class teacher which areas they suggest you focus on. You could also ask your child to do the initial quiz on page 4, which will give you an idea of the areas they may need further support with.

Supporting Your Child's Learning and Wellbeing

Many children can become anxious about the prospect of taking assessment tests in school. Try to keep these activities fun and in short bursts when you feel your child is receptive, i.e. not when they are tired after a long day at school. Celebrate progress rather than scores – if your child scores full marks in a quiz, that's great, but remember to praise their perseverance and determination as these are essential skills for success.

At the end of this pack, there are also some ideas of how to reward your child for effort, concentration and progress.

You can find extra support for spelling in the Y2 Parents' Spelling Practice and Revision Activity Booklet.

2 GRAMMAR, Punctuation and Vocabulary Initial Quiz

1. Tick the correct word to complete this sentence.		
Tomorrow, we will have to stay init is going to rain. <pre>when</pre>		
2. Tick the correct word to complete this sentence.		
you get changed, you can go out to play. And So But If		
3. Which sentence is a COMMAND ?		
Put on your shoes.Your feet are growing very quickly.Do you need some new shoes?How shiny your shoes are!		

4. Add a suffix to the word 'listen' to complete this sentence.
Mum is <u>listen</u> to the radio.
5. Add a suffix to the word 'soft' to complete this sentence.
Baby Bear's bed was <u>soft</u> than the others.
 6. What type of word is underlined in the sentence below. Sam went to an <u>exciting</u> party. noun verb adjective adverb
7. Why do the underlined words start with a capital letter? In <u>September</u> , <u>Simon</u> is going on holiday to <u>Spain</u> .
8. Circle the two nouns in the sentence below.
You must wash your hands before lunch.

9. Mia and Abbie are finding out about dinosaurs. Write a question they could ask their teacher in the speech bubble. Remember to use correct punctuation.		
10. What type of sentence is below? Yesterday, we had pasta for dinner. a question a command a statement an exclamation		
11. Circle the adverb in the sentence below. Jack whistled happily as he walked to school.		
12. Circle the correct verbs so that the sentence is in the past tense. The dog is was barking so Dad shouted shouts at him to stop.		

13. Circle the **two verbs** in the sentence below. I walked into the kitchen and ate an apple. 14. Which sentence uses an **APOstrophe** correctly? Brad's cats are black and have big green eyes. Brads' cats are black and have big green eyes. Brads cat's are black and have big green eyes. Brads cats are black and have big green eye's. 15. Add one COMMA to the sentence below in the correct place. The cafe sells tea coffee and hot chocolate. 16. Circle the **full stops** that are in the wrong places. One has been done for you. My best friend; is very kind. He has blonde hair. and brown eyes. His favourite game. is football. 17. Write the words **is not** as one word using an **APOstrophe**. My little brother feeling well today.

18. Which punctuation mark completes the sentence below?

What a lovely day it is today

full stop

exclamation mark

question mark

comma

ick to show whether each sentence is written in the

19. Tick to show whether each sentence is written in the past tense or the present tense.

Sentence	PAST tense	Present tense
Mo ate his lunch.		
Mo drops his grapes on the floor.		
Mo went out to play.		

3 Spelling, GRAMMAR AND Punctuation Initial Quiz – Answers

1. Tick the correct word to complete this sentence.		
Tomorrow we will have to stay in	it is going to rain.	
when		
or		
if		
because 🖌	If you need support with this, go to PAGe 14.	
2. Tick the correct word to complete this sentence.		
you get changed, you can go out to play.		
And		
So		
But		
lf 🔽	If you need support with this, go to PAGe 14.	
3. Which sentence is a COMMAND ?		
Put on your shoes now.		
Your feet are growing very quickly.		
Do you need some new shoes?		
How shiny your shoes are!		
	If you need support with this, go to PAGe 15-18.	

4. Add a **suffix** to the word 'listen' to complete this sentence.

Mum is <u>listening</u> to the radio.

If you need support with this, go to PAGe 19.

5. Add a suffix to the word 'soft' to complete this sentence.

Baby Bear's bed was <u>softer</u> than the others.

If you need support with this, go to PAGe 19.

6. What type of word is underlined in the sentence below.

Sam went to an <u>exciting</u> party.

noun [

 verb

 adjective

adverb

If you need support with this, go to PAGes 20-21.

7. Why do the underlined words start with a capital letter?

In <u>September</u>, <u>Simon</u> is going on holiday to <u>Spain</u>.

Pupils need to INDICATE THAT these ARE ALL 'proper' nouns' AND so need A CAPITAL letter. Proper nouns include ANY kind of NAME – people, PLACES, brAND NAMES, etc, AS well AS the DAYS of the week AND months of the yEAR.

If you need support with this, go to PAGe 22.

8. Circle the two **nouns** in the sentence below.

You must wash your (hands) before (lunch

If you need support with this, go to PAGes 20-21.

9. Mia and Abbie are finding out about dinosaurs.Write a question they could ask their teacher in the speech bubble.Remember to use correct punctuation.

Any question is ACCEPTABLE here AS long AS it is rELATED to dinOSAURS – for EXAMPLE, 'When were they ALIVE?' or 'WHAT did they EAT?' It is importANT THAT children remember to stARt the question with A CAPITAL letter AND finish it with A question MARK.

If you need support with this, go to PAGes 15-18.

10. What type of sentence is below?

Yesterday, we had pasta for dinner.

- a question
- a command
- a statement

an exclamation

If you need support with this, go to PAGes 20-21.

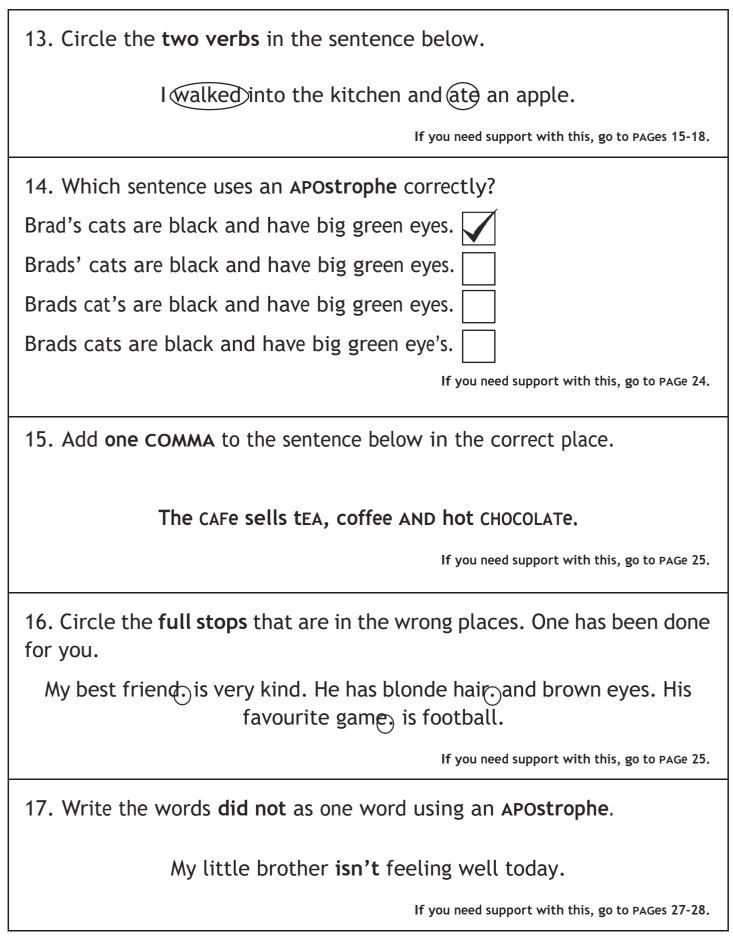
11. Circle the **ADverb** in the sentence below.

Jack whistled happily as he walked to school.

If you need support with this, go to PAGes 15-18.

12. Circle the correct verbs so that the sentence is in the past tense.





18. Which punctuation mark completes the sentence below?		
What a lovely day it is today		
ull stop		
exclamation mark 🖌		
question mark		
comma		
If you need support with this, go to PAGes 15-18.		

19. Tick to show whether each sentence is written in the past tense or the present tense.

Sentence	PAST tense	Present tense
Aziz gave out the paint pots.	\checkmark	
Aziz spills water on the table.		\checkmark
Aziz needed some glue.	\checkmark	

If you need support with this, go to PAGes 23.

Conjunctions

WHAT you need to know: Conjunctions are joining words that join different parts of sentences. A co-orDINATING conjunction joins two sentences of equal weight or importance. Children often learn the term 'FANBOYS' to remember their co-ordinating conjunctions:

for AND nor but or yet so

I had an apple AND James had a banana.

You can go to the park **or** you can go swimming.

A **suborDINATING conjunction** introduces a **suborDINATE CLAUSE** – a part of the sentence that does not make sense on its own. Examples of subordinating conjunctions are:

when BECAUSE if THAT

We couldn't go for a walk **BECAUSE** it was raining.

I cooked the pasta when I got hungry.

Finish these sentences THAT ALL contAIN conjunctions:		
I like chocolate ice cream but		
Mum gave me a cuddle BECAUSE		
Mo brushed his teeth when		
Pick the best conjunction to complete these sentences:		
I am going shoppingI am getting my hair cut.		
Dad felt illhe went back to bed.		
Make sure you come insideyou get cold.		



WHAT you need to know: In Year 2, children need to know about the four main sentence types: statements, questions, commands and exclamations, and also how to punctuate them.

A **stATement** is a sentence that tells you something. It begins with a capital letter and ends with a full stop.

Lions ARe CARNIvores.

A **question** is a sentence that asks something. It begins with a capital letter and ends with a question mark.

Where do lions live?

A **COMMAND** is a sentence that tells you to do something. It begins with a capital letter and ends with a full stop.

READ THAT book ABOUT lions.

An **exclamation** is a sentence that begins with 'what' or 'how', contains a verb, begins with a capital letter and ends with an exclamation mark.

How BEAUTIFUL THAT lion is!

WHAT A fierce lion he is!

It is worth noting that sometimes exclamation marks can be used to express anger, surprise or annoyance, but this does not necessarily make them exclamation sentences:

Punctuate these sentences correctly and say what type of sentence they are:

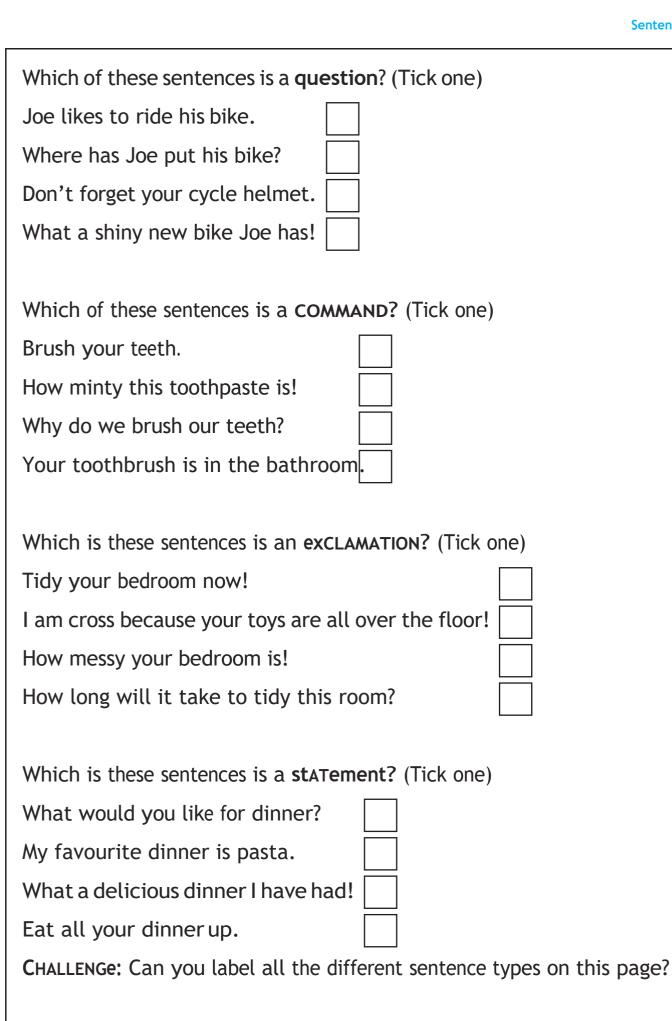
Can we go swimming tomorrow, please _____

I have lots of homework to do this weekend _____

How sunny it is today _____

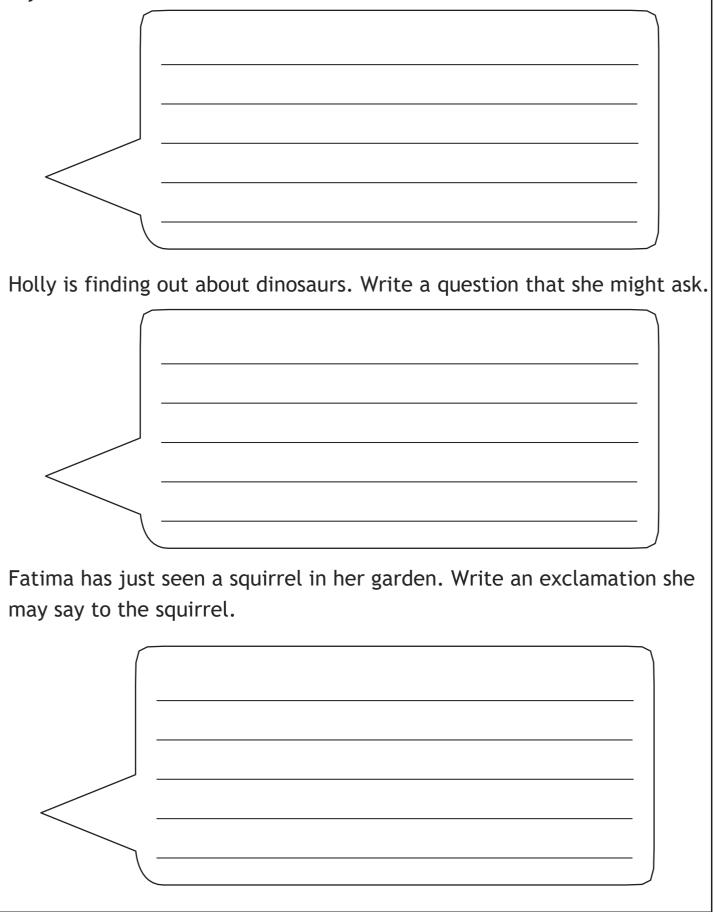
Don't drop litter on the floor ____

Page 16 of 40



What type of sentence is this?
Grandad made us a CUP of tea.
statement
exclamation
question
command
What type of sentence is this?
WHAT time is it?
statement
exclamation
question
command
What type of sentence is this?
WHAT A sunny DAY it is!
statement
exclamation
question
command

Dad is helping Lily to get ready for school. Write a command that he might say.





WHAT you need to know: Suffixes are letter strings that are added on to the end of a word (called the 'root' word) to change its meaning or grammatical function. Common suffixes learnt in Year 2 are:

-s AND -es, which change nouns from singular to plural (cat - cats, fox - foxes) and verbs from first person to third person (I sit - he sits, I watch he watches)

-ing AND -ed which change verbs to progressive tense and past tense

(I walk - I am/was walking - I walked)

-er AND -est which change adjectives in order to compare two or more nouns (I am tall - you are taller - he is the tallest)

There are certain rules about how some root words change when suffixes are added. For more detail on this, look at the SATs Survival Spelling Practice AND Revision Activity Booklet.

Add suffixes to these root words so that the sentences are complete.

"Are you listen____?" asked the teacher.

Yesterday, I talk_____to my grandma on the phone.

Dad put three box_____of cereal in the trolley.

The elephant is the big____land mammal.

I took a small_____piece of cake than my brother.



WHAT you need to know: In Year 2, children learn about the four main word types:

nouns - people, places, things and feelings: bird, school, pencil, sadness

This includes '**proper nouns**' - the names of people and places, days and months, which need a capital letter: Joanna, London, Tuesday

verbs - action/doing words: run, shout, cry, have, is/was/were

ADJectives – describe a noun: happy, lazy, pink, horrible

ADverbs - describe a verb: nicely, slowly, carefully, sadly

Underline the **nouns** in these sentences:

Emily ran to school carrying her new bag.

Polar bears have thick, white fur.

Caterpillars turn into beautiful butterflies.

Underline the **verbs** in these sentences:

I sang a new song at school today.

We built a snowman with a carrot nose.

I want a chocolate cake for my birthday.

Underline the ADJectives in these sentences: My new dress is pink and spotty. Parrots have a sharp beak and bright feathers. The Big Bad Wolf wanted to eat Little Red Riding Hood. Underline the ADverbs in these sentences: John ran happily into school. The man trudged sadly down the street. The audience clapped loudly after the show. WHAT type of word is underlined in these sentences? Ali carefully checked his work. adjective verb adverb noun Jacob loved his new football kit. adjective adverb verb noun Tom felt nervous about playing in the match. adjective verb adverb noun Will you come to my house after school on Friday? verb adjective adverb noun



WHAT you need to know: There are two main reasons why we use capital letters. The first is to show the start of a sentence. A word which follows a full stop, question mark or exclamation mark should always have a capital letter:

Today is my birthday. It is a sunny day.

Why are you running? Please walk in school.

What a super piece of work this is! Well done.

The second main reason we use capital letters is to show a proper noun - names of people, places, days, months, brand names and so on:

Lily is going on a school trip to London on Friday, April 3rd. She will visit the Natural History Museum and Trafalgar Square.

In addition to these two rules, we also use a capital letter for the personal pronoun 'I':

'I am doing my homework this morning.'

Put the missing CAPITAL letters in these sentences.

sarah goes swimming every thursday with her friend katie.

in august, we are going on holiday to spain.

big ben is a famous landmark. it is in london.

my teacher is called mrs jones. she makes me laugh.

9 PAst And Present Tense

WHAT you need to know: In Year 2, children are expected to be able to differentiate between present tense (happening now) and past tense (happened in the past) and to use tense consistently in their writing. The **progressive tense** is created by adding -ing, and can be present progressive (I am talking) or past progressive (I was talking). Most verbs change to the **PAST tense** by the simple addition of the suffix -ed. However, children are also expected to know that some verbs are irregular when changing to the past tense – for example, run/ran, see/saw, go/went.

Circle the correct verbs to MAKe these sentences PAST tense.

Today, my dad tALKS tALKed to the teacher after school.

Yesterday, I colour coloured a picture and I listen listened to music.

This morning, I do did my homework then I go went swimming.

I AM WAS walking to school and **I see SAW** my friend with her mum.

Rewrite these sentences so they ARe in the PAST tense.

I run onto the playground and kick a football.

I have chicken for tea then I play outside with my sister.



WHAT you need to know: In Year 2, children are taught to use apostrophes to show singular possession (i.e. one person owning something). For example:

My dog's lead is red.

Lucy's hair is long and brown.

I held **DAD's** hand when we crossed the road.

The apostrophe sits between the noun that is 'possessing' and the letter 's'. Children need to remember that the apostrophe 'floats' above the word rather than sitting on the line.

Children in Year 2 are also taught to use an apostrophe to show missing letters in the contracted form of words such as **such AS CAN't, HASN't AND I'm.**

(see p.27-28)

Rewrite these phrASES using A possessive APOstrophe.		
The mane of the lion.	The lion's mane.	
The glove of my mum.		
The lunchbox of my brother.		
The crown of the queen.		
The birthday cake of Jimmy.		

Put APOstrophes in the correct PLACE in these sentences.

I put water in the dogs bowl.

Todays homework is to learn my spellings.

Paris is Frances capital city.



WHAT you need to know: In Year 2, children are taught to use commas to separate items in a list. The rule is that commas go between each of the items in the list apart from the final two items, which are instead separated by the word 'and'.

For example:

I went to the shop and I bought bread, milk, eggs AND juice.

Put COMMAS in the right PLACE in these sentences:

I am going to invite William Mia Tom and Molly to my party

These monkeys eat fruit nuts seeds and small insects.

I need to take my bag book and water bottle to school.

Here is a shopping list. Write out the items on the list as a sentence:



When we go shopping, we need _____



WHAT you need to know: One of the trickiest things for children to learn in Year 2 is how to demarcate sentences. Children usually know that they need a full stop, question mark or exclamation mark at the end of a sentence, but they often forget to use them in their writing and then find it difficult to go back and add them in. The basic rule for a sentence is that it has to be a unit of meaning in itself, and must contain a verb and a subject (usually a noun or pronoun). So...

'The lion' is not a sentence but if we add a verb, it becomes a sentence (the 'lion' is the subject):

The lion rOARed.

The best way for children to decide where full stops should go is for them to read a piece of writing a couple of times and decide where they would pause if they were reading aloud. They need to check that the sections of text they are turning into sentences make sense when they are read on their own.

It is also worth reminding your child that the end of the line does not necessarily mean the end of a sentence!

Circle the full stops THAT ARE in the wrong PLACE in these pieces of text.

Little Red Riding Hood walked. along the path to Grandma's house. She carried a basket. of treats and hummed softly to herself as she walked.

The Three Little Pigs built their. houses of straw, sticks and bricks. The Big Bad Wolf tried to blow their houses. down.

Put four full stops in the correct PLACE in this piece of text. Don't forget to ADD in ANY CAPITAL letters THAT you MAY need.

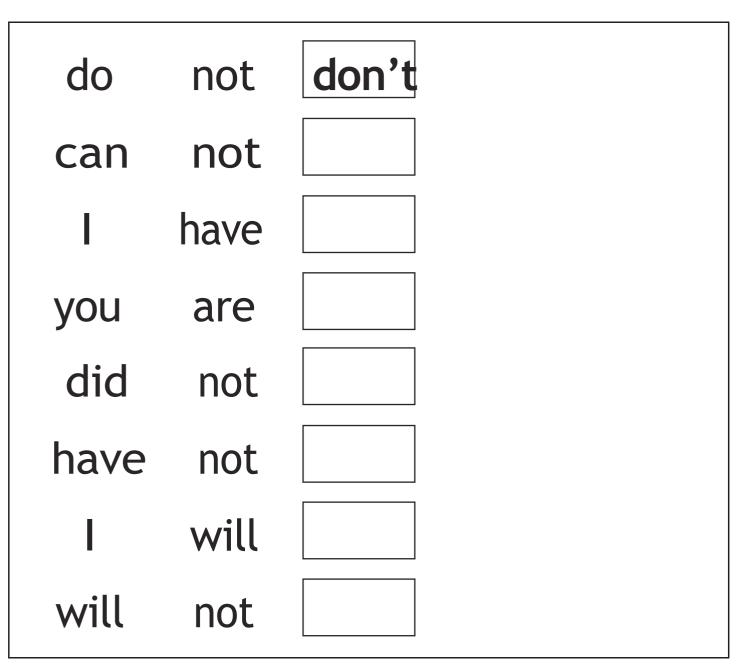
The Fairy Godmother turned a pumpkin into a coach she turned four white mice into horses and made a beautiful dress for Cinderella she waved her magic wand Cinderella went off to the ball



WHAT you need to know: In Year 2, children are expected to start using the contracted forms of words in their writing, and to spell these forms correctly, including the use of apostrophes. The basic rule is that the apostrophe replaces any missing letter(s) and the two words are combined together to make one word:

did not – didn't, could not –couldn't, I AM – I'm

There are, as ever, some exceptions to this, e.g.



will not - won't

Write the contracted form of each word in these sentences. Remember to use an apostrophe.		
After dinnergoing to watch a film. (I am)		
He tried to climb over the fence but he(could not)	do it.	
My brotherwant to go to bed. (did not)		
If you want to go outside,have to p (you will)	out your coat on.	
If Dad doesn't hurry up,going to begoing to be	e late.	
Before lunch,going to do our spelling (we are)	g test.	
Leave your umbrella at home as itgor (is not)	ing to rain today.	



Conjunctions

Example answers:

I like chocolate ice cream but I don't like vanilla. Mum gave me a cuddle because I had hurt myself. Mo brushed his teeth after he ate the bag of sweets.

I am going shopping and I am getting my hair cut. Dad felt ill so he went back to bed. Make sure you come in if you get cold. (Other conjunction words could be used).

Sentence Types (1)

Can we go swimming tomorrow, please? I have lots of homework to do this weekend. How sunny it is today! Don't drop litter on the floor.

Sentence Types (2)

Which of these sentences is a question?	
Joe likes to ride his bike.	statement
Where has Joe put his bike?	question
Don't forget your cycle helmet.	command
What a shiny new bike Joe has!	exclamation

Which of these sentences is a COMMAND?		
Brush your teeth.	command	
How minty this toothpaste is!	exclamation	
Why do we brush our teeth?	question	
Your toothbrush is in the bathroom.	statement	

Which is these sentences is an exCLAMATION ?		
Tidy your bedroom now!	command	
I am cross because your toys are all over the floor!	statement	
How messy your bedroom is!	exclamation	
How long will it take to tidy this room?	question	

Which is these sentences is a statement?	
What would you like for dinner?	question
<u>My favourite dinner is pasta.</u>	statement
What a delicious dinner I have had!	exclamation
Eat all your dinner up.	command
CHALLENGE: As shown next to each sentence.	

Sentence Types (3)

Grandad made us a cup of tea.

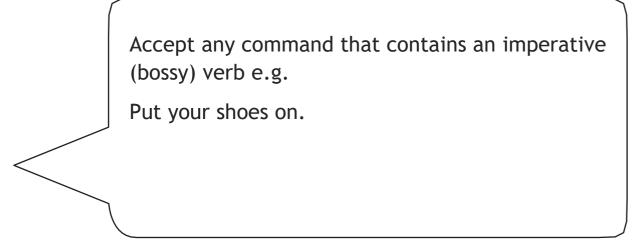
statement exclamation question command

What time is it?

statement exclamation question command

What a sunny day it is!

statement exclamation question command Dad is helping Lily to get ready for school. Write a command that he might say.



Holly is finding out about dinosaurs. Write a question that she might ask.

Accept any question with a question mark, e.g. What did dinosaurs look like?

Fatima has just seen a squirrel in her garden. Write an exclamation she may say to the squirrel.

Accept any exclamation that begins in 'what' or 'how', has a verb and an exclamation mark, e.g. What a beautiful animal it is!

Suffixes

"Are you listen ing?" asked the teacher.

Yesterday, I talk<u>ed</u> to my grandma on the phone.

Dad put three box<u>es</u> of cereal in the trolley.

The elephant is the bigg<u>est</u> land animal.

I took a small<u>er</u> piece of cake than my brother.

Types of Words

Underline the **nouns** in these sentences: **Emily**

ran to <u>school</u> carrying her new <u>BAG</u>. <u>POLAr</u>

BEARS have thick, white <u>fur</u>.

CATERPILLARS turn into beautiful **butterflies**.

Underline the **verbs** in these sentences:

I SANG a new song at school today.

We **built** a snowman with a carrot nose.

I WANT a chocolate cake for my birthday.

Underline the ADJectives in these sentences:

My new dress is **pink** and **spotty**.

Parrots have a **SHARP** beak and **bright** feathers.

The **<u>Big</u> BAD** Wolf wanted to eat <u>**Little**</u> **<u>Red</u>** Riding Hood.

Underline the **ADverbs** in these sentences:

John ran <u>HAPPILY</u> into school.

The man trudged **<u>SADLY</u>** down the street.

The audience clapped **loudly** after the show.

Ali **<u>CARefully</u>** checked his work.

noun	verb adjective	adverb 🖌
Jacob loved his new	football kit.	
noun	verb 🖌 adjective	adverb
Tom felt <u>nervous</u> abo	out playing in the match.	
noun	verb adjective	adverb
Will you come to my	house after school on Friday ?	
noun	verb adjective	adverb

CAPITAL Letters

Sarah goes swimming every Thursday with her friend Katie.In August, we are going on holiday to Spain.Big Ben is a famous landmark. It is in London.My teacher is called Mrs Jones. She makes me laugh.

PAST AND Present Tense

Today, my dad (talked) to the teacher after school.

Yesterday, I coloured a picture and I listened to music.

Thismorning, I (did) my homework then I (went) swimming.

I (was) walking to school and I (saw) my friend with her mum.

Rewrite these sentences so they are in the past tense.

Irun onto the playground and kick a football.

I <u>RAN</u> onto the PLAYground AND <u>kicked</u> A fOOTBALL.

I have chicken for tea then I play outside with my sister.

| <u>HAD</u> chicken for tEA then | <u>PLAYed</u> outside with my sister.

Using AN Apostrophe

The mane of the lion.	The lion's MANE.
The glove of my mum.	My mum's glove.
The lunchbox of my brother.	My brother's lunchbox.
The crown of the queen.	The queen's crown.
The birthday cake of Jimmy.	Jimmy's birthday cake.

I put water in the dog's bowl.

Today's homework is to learn yourspellings.

Paris is France's capital city.

COMMAS in A List

I am going to invite William, Mia, Tom and Molly to my party.

These monkeys eat fruit, nuts, seeds and small insects.

I need to take my bag, book and water bottle to school.

Example answer: When we go shopping, we need milk, apples, soap, flour and carrots.

MAKing Sentences

Circle the full stops THAT ARe in the wrong PLACE in these pieces of text.

Little Red Riding Hood walked along the path to Grandma's house. She carried a basket of treats and hummed softly to herself as she walked.

The Three Little Pigs built their houses of straw, sticks and bricks. The Big Bad Wolf tried to blow their houses down.

Put four full stops in the correct PLACE in this piece of text. Don't forget to ADD in ANY CAPITAL letters THAT you MAY need.

The Fairy Godmother turned a pumpkin into a coach. She turned four white mice into horses and made a beautiful dress for Cinderella. She waved her magic wand. Cinderella went off to the ball.

Contracted Forms of Words (1)

do	not	don't
can	not	cAn't
I	have	l've
you	are	you're
did	not	didn't
have	not	haven't
I.	will	l'll
will	not	won't

Contracted Forms of Words (2)

After dinner, I'm going to watch a film.

He tried to climb over the fence but he **couldn't** do it.

My brother **didn't** want to go to bed.

If you want to go outside, you'll have to put your coat on.

If Dad doesn't hurry up, **he's** going to be late.

Before lunch, we're going to do our spelling test.

Leave your umbrella at home as it **isn't** going to rain today.



When completing this booklet, it is vitally important to reward and celebrate your child's **effort** and **perseverance** rather than only celebrating achievements. By rewarding effort (even if they don't master what they are revising), you will be helping your child to develop the right **mindset**, which will give your child the motivation they need to keep going within their revision and assessment tests.

When praising your child, try to use the following terminology, to help develop a growth mindset:

'Well done, you tried really hard to achieve that.'

'I was very impressed! Even though you found it tricky, you didn't give up.'

'You may not have mastered it yet, but I'm thrilled with the effort you put in and I know you will master it soon.'

During the SATs period, discuss with your child the rewards that they would like to receive for all their hard work, determination and effort.

Reward ideas could include:

- A new magazine orbook;
- A trip to the park;
- An invite to play football (or other sport) with a parent;
- A family bike ride;
- A treat at a local café;
- A length of computer or tablet time;
- A trip to a favourite place;
- A family film night;
- Or any other treat that your child would enjoy!

You may also want to use the TwinklSATsSurvivalYear2:RewardChequesas an exciting and motivational way to inspire children to be a successful learner.