## Year 3 – Spring Block 4 – Tenses – Introducing Present Perfect Form

#### About This Resource:

This PowerPoint has been designed to support your teaching of this small step. It includes a starter activity and an example of each question from the Varied Fluency and Application and Reasoning resources also provided in this pack. You can choose to work through all examples provided or a selection of them depending on the needs of your class.

# National Curriculum Objectives:

English Year 3: (3G4.1b) <u>Use of the present perfect form of verbs instead of the simple past [for example, He has</u> <u>gone out to play contrasted with He went out to play]</u> English Year 3: (3G4.1b) <u>Using the present perfect form of verbs in contrast to the past tense</u>

## More resources from our Grammar, Punctuation and Spelling scheme of work.

Did you like this resource? Don't forget to review it on our website.



# Year 3 – Spring Block 4 – Tenses – Introducing Present Perfect Form

## Notes and Guidance

- Some children may have come across the present perfect tense in books they have studied in class.
- This step focuses on introducing the present perfect tense.
- The present perfect tense describes an event or action which has happened in the past at an unspecified time, or an action that began in the past but is continuing in the present.
- It is formed using the auxiliary verb form have or has, followed by the past participle. For example: He has worked here for two years. Where has is the auxiliary verb and worked is the past participle.

# **Focused Questions**

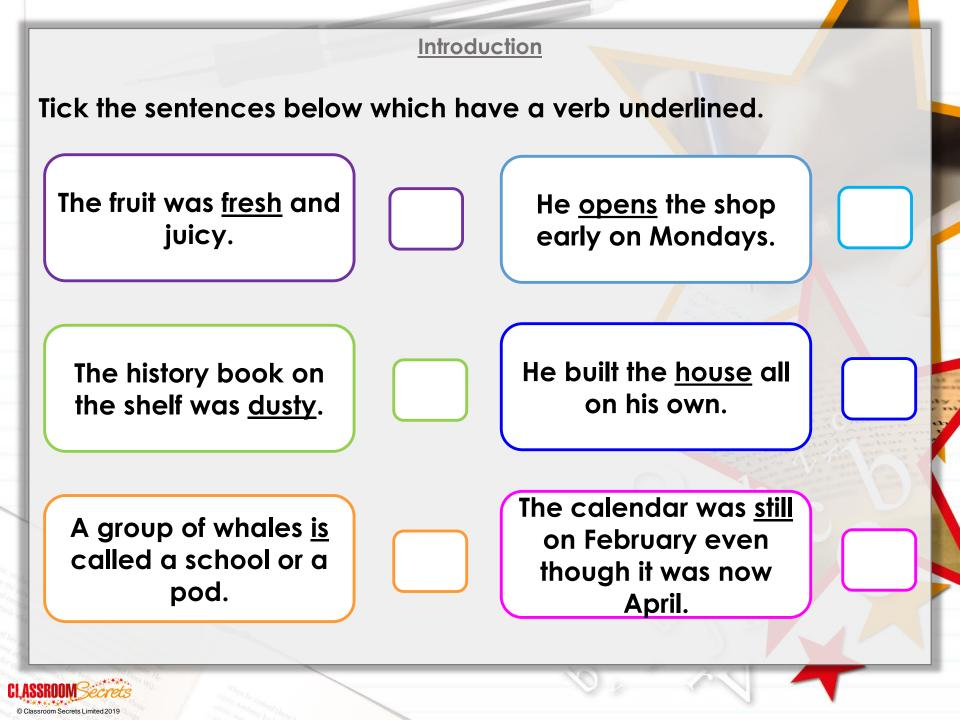
- What is the present perfect tense?
- Is this present perfect or simple past tense?

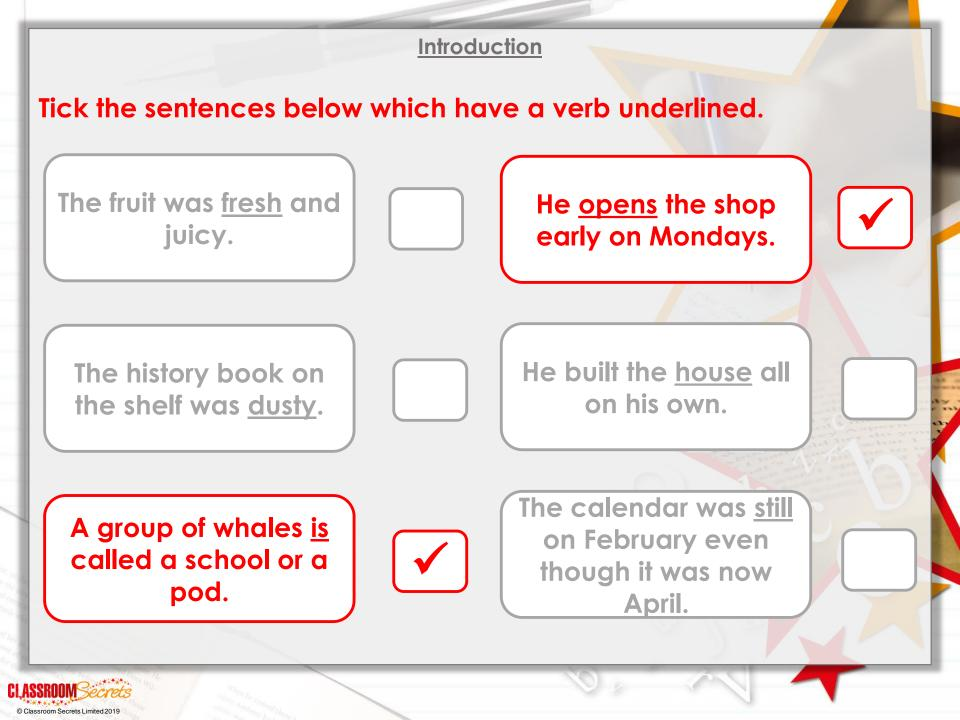


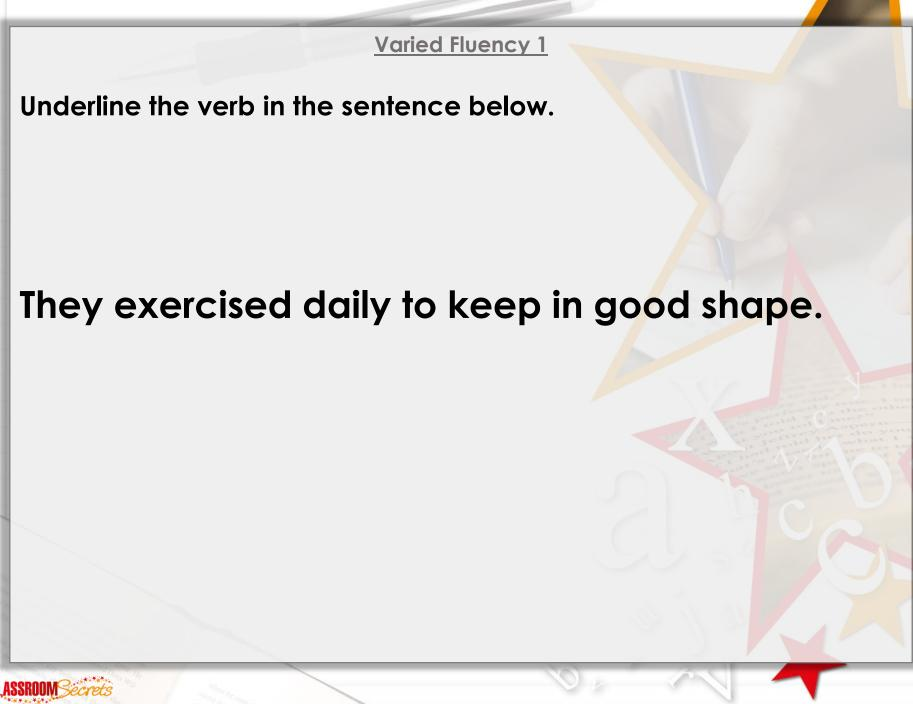
Year 3 - Spring Block 4 - Tenses

# Introducing Present Perfect Form

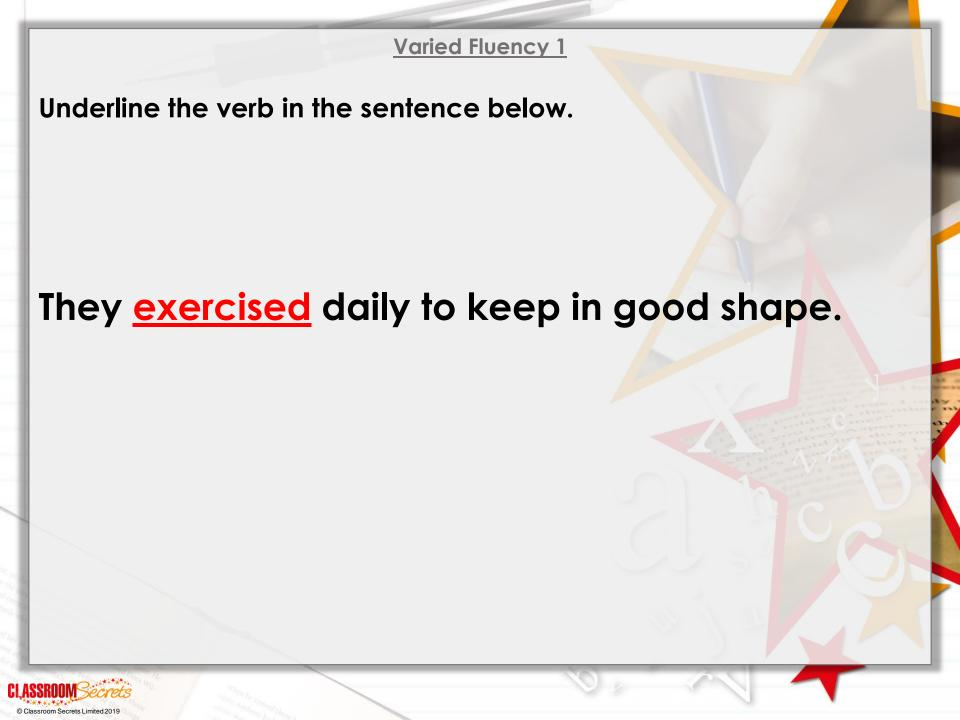


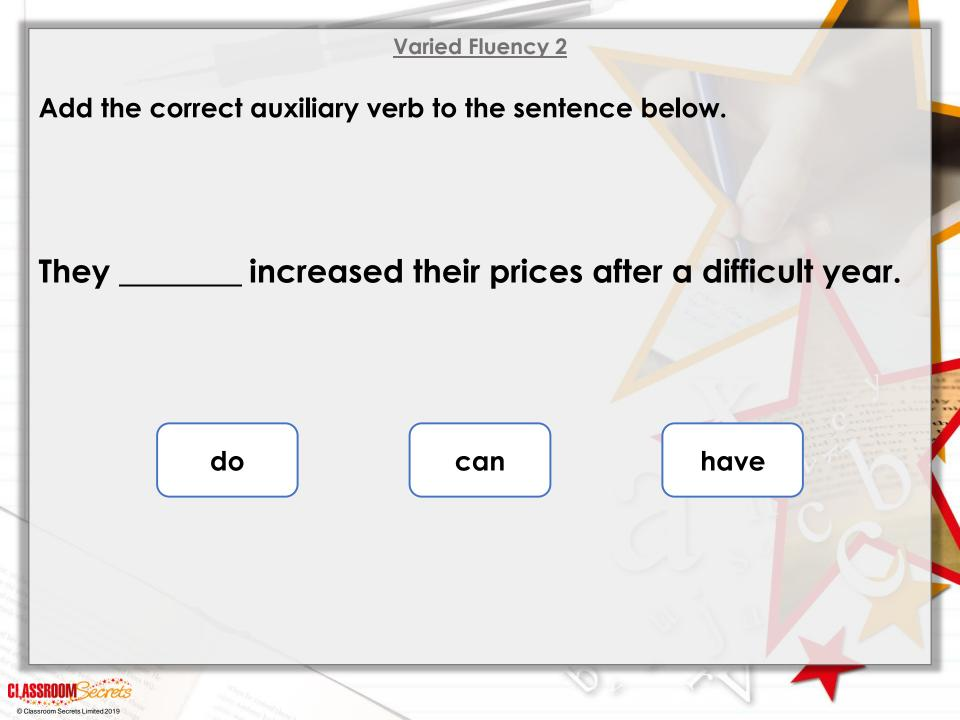


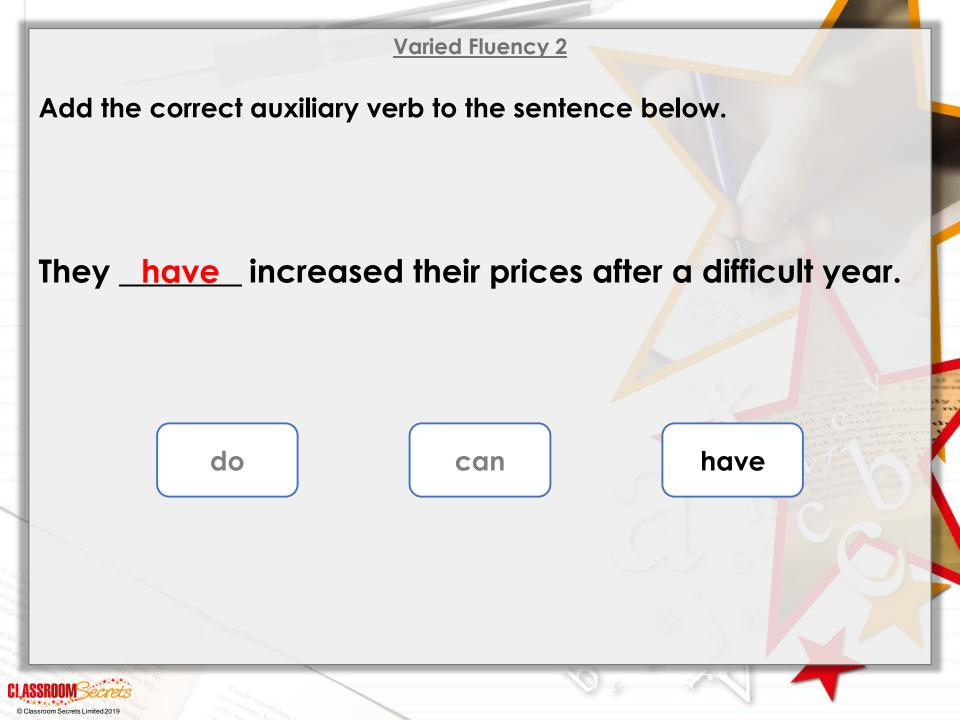




© Classroom Secrets Limited 2019







Varied Fluency 3

Circle all the verbs in the grid below.

natural	February	breath
build	extreme	straight
calendar	stayed	breathe



Varied Fluency 3

Circle all the verbs in the grid below.

natural	February	breath
build	extreme	straight
calendar	stayed	breathe





Tick the sentences which are written in the present perfect tense.

Α.

The company calendar for next year has just arrived.

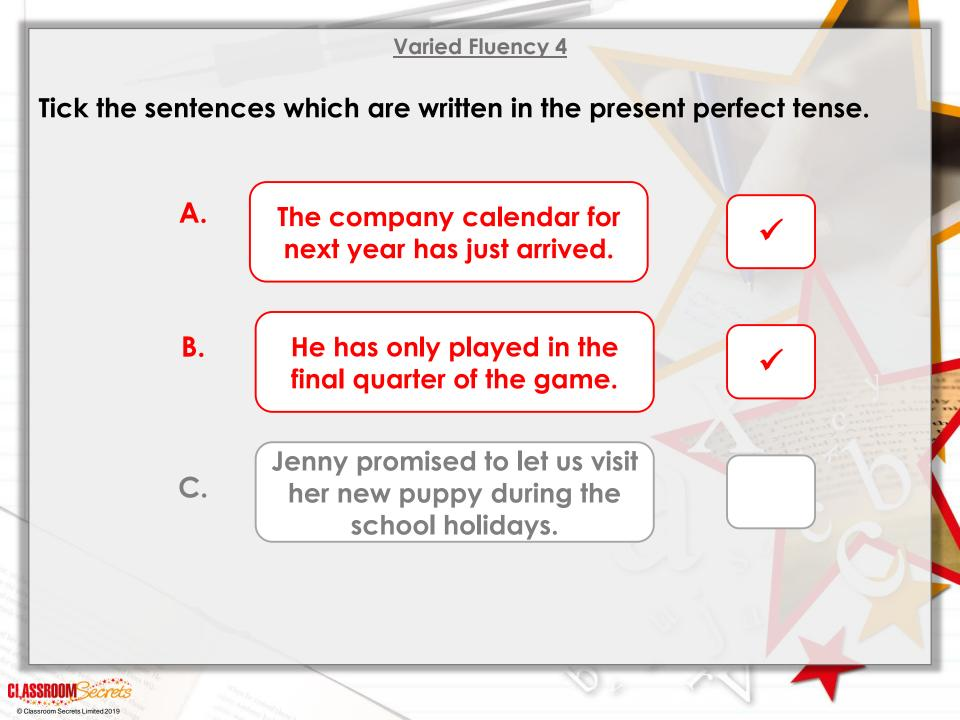
Β.

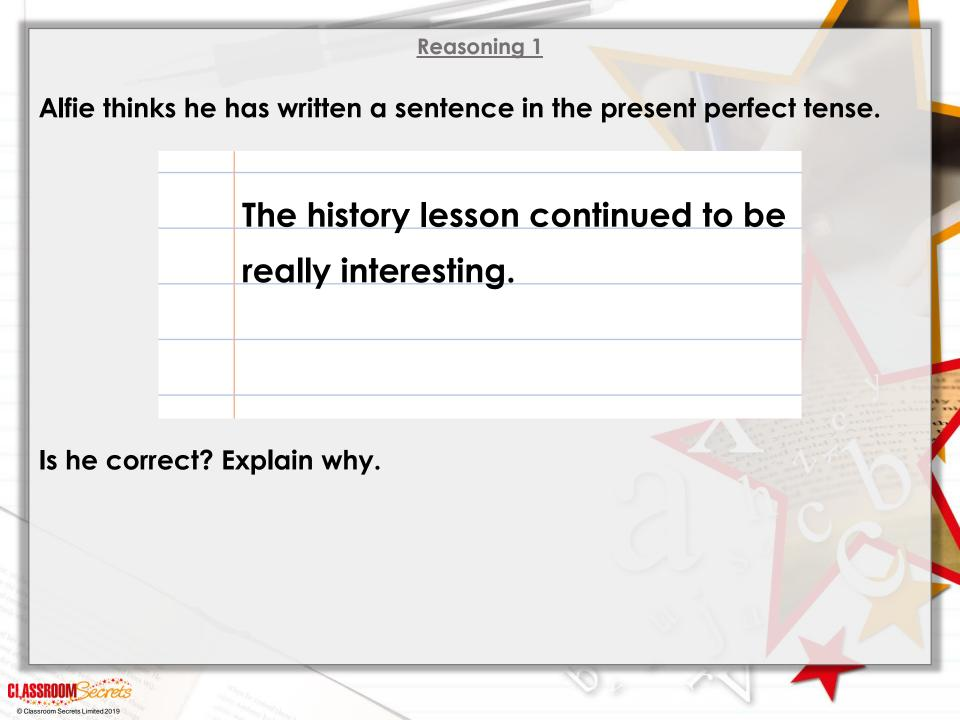
С.

He has only played in the final quarter of the game.

Jenny promised to let us visit her new puppy during the school holidays.







Alfie thinks he has written a sentence in the present perfect tense.

The history lesson continued to be really interesting.

Is he correct? Explain why. Alfie is incorrect because...

© Classroom Secrets Limited 2019

Alfie thinks he has written a sentence in the present perfect tense.

The history lesson continued to be really interesting.

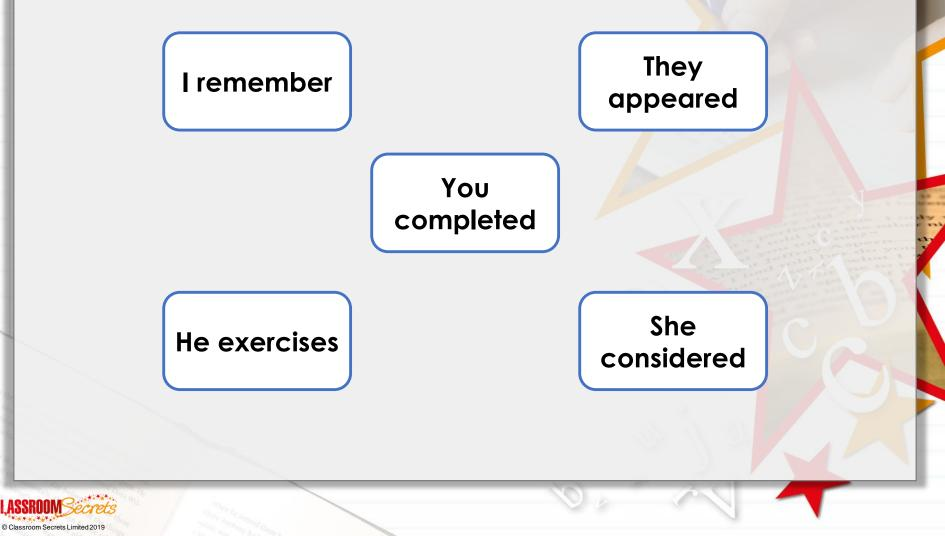
Is he correct? Explain why.

Alfie is incorrect because his sentence is written in the simple past. Present perfect tense is formed using the auxiliary verb 'has' or 'have' followed by the past participle.



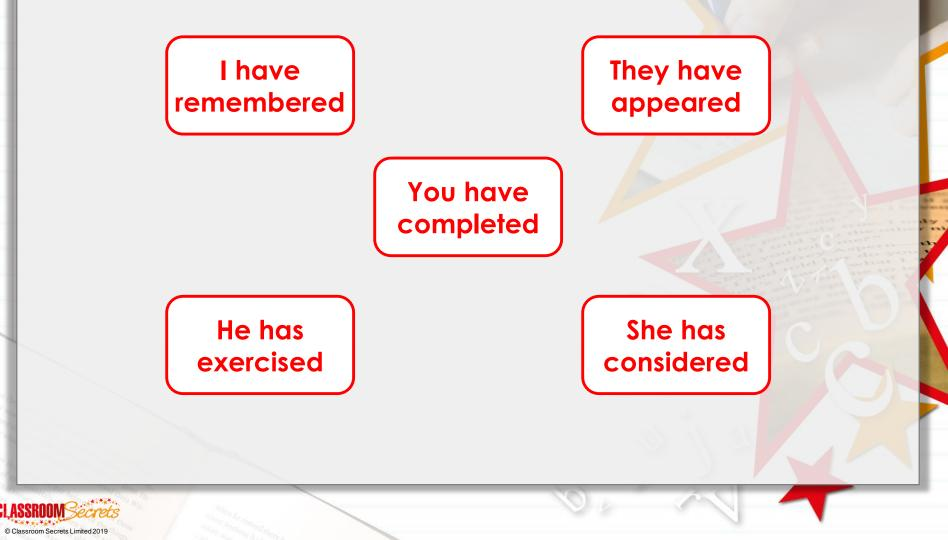


Add the auxiliary verb <u>has</u> or <u>have</u> to the following phrases to change them into the present perfect form.



**Application 1** 

Add the auxiliary verb <u>has</u> or <u>have</u> to the following phrases to change them into the present perfect form.



Have the verbs below been sorted into the correct columns?

Simple Past	Present Perfect
interested	have arrived
experimented	has appeared
has breathed	has reigned
answered	decided

Convince me.



Have the verbs below been sorted into the correct columns?

Simple Past	Present Perfect
interested	have arrived
experimented	has appeared
has breathed	has reigned
answered	decided

Convince me. No because...



Have the verbs below been sorted into the correct columns?

Simple Past	Present Perfect
interested	have arrived
experimented	has appeared
has breathed	has reigned
answered	decided

# Convince me.

No because 'has breathed' and 'decided' are in the wrong columns. When the past participle follows 'has' or 'have', then it is written in present perfect tense.

